COSEL Small, common mode EMI/EMC Filters in 150kHz-1MHz : Screwless terminal type (1-Stage filter)

ESC

ESC series



-10 -472

①Model Name ②Rated Current ③Line to ground capacitor code:See table 1.1.

table1.1 Line to ground capacitor code

Code	Leakage Current (Input 125/250V 60Hz)	Line to ground capacitor (nominal value)		
681	75.5 µA/150µA max	680pF		
102	0.13mA/0.25mA max	1000pF		
222	0.25mA/0.5 mA max	2200pF		
332	0.38mA/0.75mA max	3300pF		
472	0.5 mA/1.0 mA max	4700pF		

When the line to ground capacitor code is different, the attenuation characteristic is different.

④Options D:DIN rail installation type

 \ast The dimensions change when the option is set. Refer to External view.

Features of ESC series

Small, common mode EMI/EMC Filters in 150kHz to 1MHz(1-Stage filter)

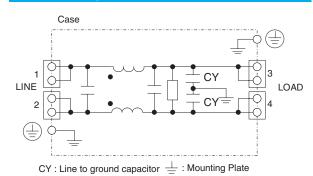
- · Small EMI/EMC Filters that change input-output terminal and protection earth terminal of EA series into screwless terminal type
- · Single Phase 250VAC

· Torque management is unnecessary with screwless

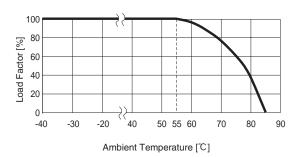
Specifications

No.	Items	ESC-03-472	ESC-06-472	ESC-10-472	ESC-16-472	
1	Rated Voltage[V]	AC 1 φ 250 / DC250				
2	Rated Current[A]	3	6	10	16	
3	Test Voltage (Terminal-Mounting Plate)	2,500 VAC (Cutoff Current = 20mA), 1minute at room temperature and humidity				
4	Isolation Resistance (Terminal-Mounting Plate)	500 VDC 500M Ω min at room temperature and humidity				
5	Leakage current 125/250V 60Hz	0.5mA/1.0mA max				
6	DC registance	180m Ω max	110m Ω max	$40m\Omega$ max	$20m\Omega$ max	
7	Safety agency approval temperatures	-25 to +85°C (Refer to Derating Curve)				
8	Operating temperature	-40 to +85°C (Refer to	Derating Curve)			
9	Operating humidity	20 to 95%RH (Non condensing)				
10	Storage temperature/humidity	e temperature/humidity -40 to +85°C/20 to 95%RH (Non condensing)				
11	Vibration	10 to 55Hz, 19.6m/s ² (2G), 3min. Period, 1hour each X, Y and Z axis				
12	Impact	196.1m/s ² (20G), 11ms Once each X, Y and Z axis				
13	Safety agency approvals	UL1283, CSA C22.2 No.8 (C-UL), DIN EN60939 VDE0565 Teil3-1, ENEC (At only AC input)				
14	Case size (without projection) /Weight	39×30×85 mm [1.54×1.18×3.35 inches] (W×H×D) /170g max (Option : -D refer to external view)				

Circuit Diagram

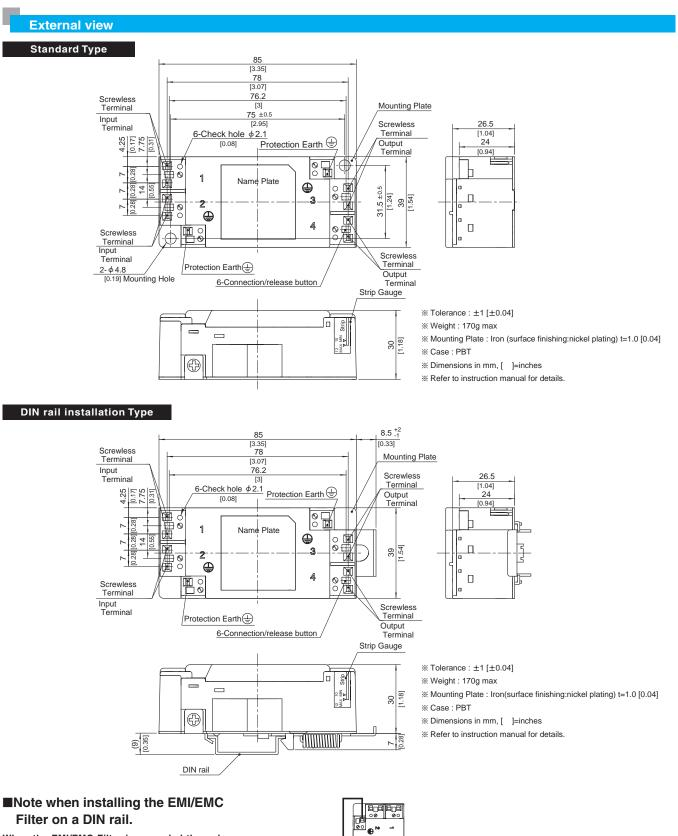


Derating Curve



ESC,ESM,ESP series





When the EMI/EMC Filter is grounded through the DIN rail, the proper noise attenuation may not be achieved.

Be sure to connect the protection earth (PE) of the EMI/EMC Filter body to the earth.

